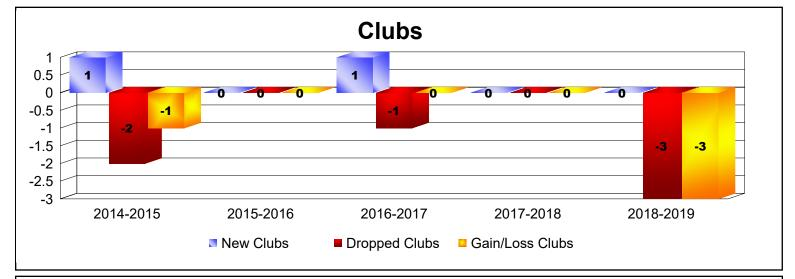
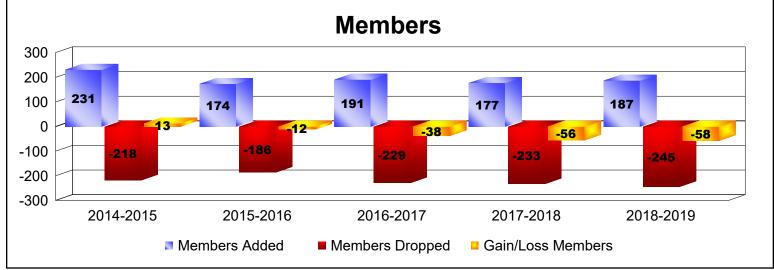
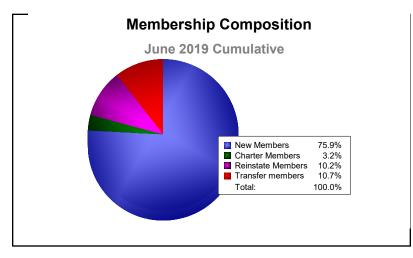
District 16 L

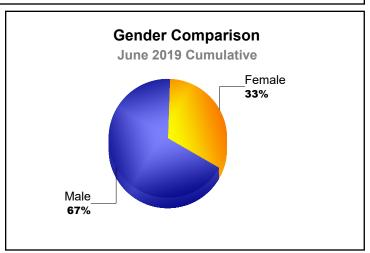
As of June 2019 Cumulative

Year	New Clubs	Dropped Clubs	Gain/ Loss Clubs	New Members	Charter Members	Reinstate Members	Transfer Members	Total Member Added	Total Members Dropped	Gain/ Loss Members
2014-2015	1	-2	-1	190	29	8	4	231	-218	13
2015-2016	0	0	0	151	1	11	11	174	-186	-12
2016-2017	1	-1	0	153	21	8	9	191	-229	-38
2017-2018	0	0	0	159	1	16	1	177	-233	-56
2018-2019	0	-3	-3	142	6	19	20	187	-245	-58
Average	0	-1	-1	159	12	12	9	192	-222	-30









MBR0065 Page 1 of 1 10/23/2019 1:29:20PM